

Windload Charts | T500 (OPG1928) STC Series | A = 16 P.S.F. (766 Pa) | Description: 2 1/4" X 8 1/8" With 1 3/8" Glass

B = 20 P.S.F. (958 Pa)

C = 25 P.S.F. (1197 Pa) D = 30 P.S.F. (1436 Pa)

 $E = 40 \text{ P.S.F.} (1915 \text{ Pa})^{-1} \text{ Scale: N.T.S.}$

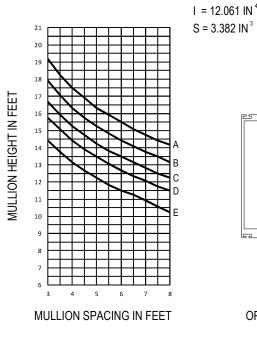
I = 20.355 IN 4

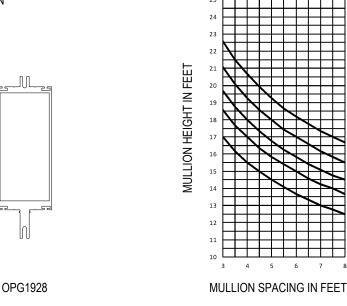
Function: Curtain Wall Detail: Design Criteria

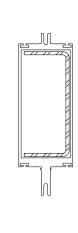
С

D

SHEET 1 OF 1







OPG1928 WITH STEEL REINFORCEMENT 17/8" X 4 3/8" X 10 GA.

- Mullions are assumed to be single span, simple beam elements, uniformly loaded and adequately braced to prevent lateral-torsional buckling. All other complex design conditions shall be reviewed by Arcadia or a design professional.
- Aluminum extrusions shall be 6063-T6 alloy. Allowable stresses to be derived per Aluminum Design Manual. Deflection limitation of mullions shall be in accordance with AAMA TIR-A11 of L/175 for spans up to 13'-6" and L/240 + 1/4" for all others where L is equal to the span of mullion.
- A design professional shall be consulted to confirm that no lite of glass deflects more than H/175 or 3/4", whichever is less, where H indicates the height of glass.
- For mullions containing steel reinforcement, the reinforcement is assumed to be installed for the full length of the mullion. A design professional shall be consulted for instances where steel reinforcement is installed for a partial length of the mullion span.
- Windload pressure determinations shall be per ASCE 7 and according to local governing codes. A professional engineer shall be consulted for the most current laws and local building codes.
- Selection of perimeter fasteners and attachment of glazing system to building structure are project specific and therefore shall be reviewed and determined by a design professional
- Arcadia assumes no responsibility for selecting the appropriate systems for specific projects.